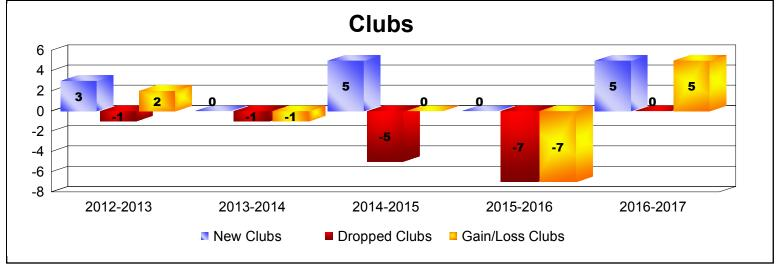
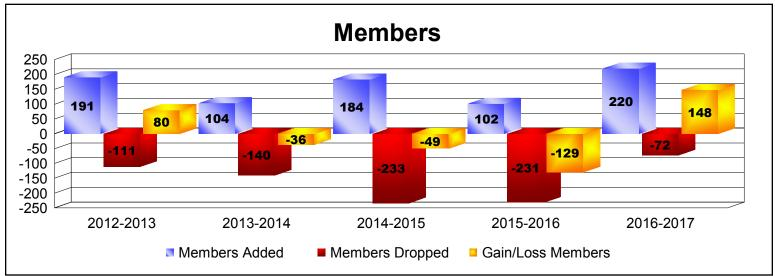
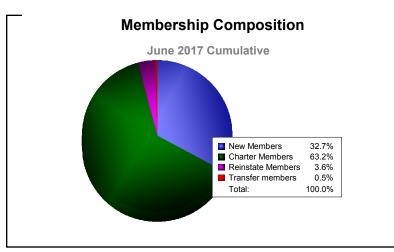
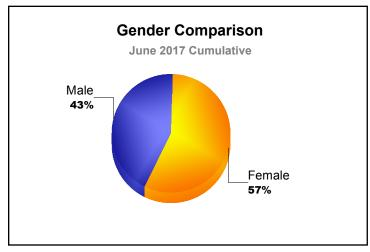
District 416 As of June 2017 Cumulative

Year	New Clubs	Dropped Clubs	Gain/ Loss Clubs	New Members	Charter Members	Reinstate Members	Transfer Members	Total Member Added	Total Members Dropped	Gain/ Loss Members
2012-2013	3	-1	2	112	73	1	5	191	-111	80
2013-2014	0	-1	-1	97	1	6	0	104	-140	-36
2014-2015	5	-5	0	69	108	4	3	184	-233	-49
2015-2016	0	-7	-7	70	15	16	1	102	-231	-129
2016-2017	5	0	5	72	139	8	1	220	-72	148
Average	3	-3	0	84	67	7	2	160	-157	3









MBR0065 Page 1 of 1 7/21/2017 12:52:16PM